


Beautifully crafted British stoves

WE BELIEVE THAT 'BRITISH MADE' GOES DEEPER THAN JUST A BADGE

In 1966 George and Rose started a small family engineering business, over 50 years on it is still at the heart of today's Arada.

So choose a stove that is perfectly designed for the British home and your way of life.

Since their creation, our stoves have had the authenticity you'd expect from a company rooted in rural Devon.





Our stoves Choosing a stove that's right for you Ecodesign Ready Burn-Well Contemporary Living collection Timeless Classics collection Hardworking Heating collection Perfect fit & finish Log stores Colour options & paint finishes Guaranteed to last The technical bit Specifications



CONTENTS

6
7
8
9
10
22
36
48
49
50
51
52
54

OUR STOVES – YOUR STYLE

With stoves to suit every lifestyle and setting, we make it easy to put a warm glow at the heart of your home.

We have freestanding designs that are just right in an inglenook fireplace. If you're looking to fill an empty hearth, our inset stoves are sized to slot straight into a traditional British fireplace. Or go for modern minimalism with a cassette model.

Our stove collections:





CONTEMPORARY LIVING

An elegant feature slotted neatly into a bright, spacious room or a dramatic centrepiece that provides wow factor, our contemporary stoves let you create the look you want. Clean-cut lines and big viewing windows emphasise the beauty of the fire whilst offering top efficiency ratings.

TIMELESS CLASSICS

Within the Arada range, you will find models that epitomise traditional design. These stoves are equally at home inside a red-bricked chimney breast of a cosy cottage or glowing within the grand fireplace of a country home. Either way, they have an abundance of charm and character.

HARDWORKING HEATING

With designs to suit any setting, boiler stoves from Arada offer the perfect fusion of style and practicality. Our compact multi fuel and wood boiler models are economical, reliable and sustainable. They provide an alternative to traditional central heating systems or work in combination with them. Unrivalled features and performance come as standard.

Colour options:

Our stoves and log stores are available in a wide selection of colours to match your home and décor. To see more about our colour options and paint finishes, visit page 50.



[†]Actual paint and colours may vary from this printed representation. Ask your local retailer for a colour sample.

CHOOSING A STOVE THAT'S RIGHT FOR YOU

These stoves are designed to heat the room in which they are installed. If you are looking to primarily heat water, please turn to page 36 for our selection of boiler stoves.

When deciding which model is right for you there are essential factors to consider.

Which type of stove?





Freestanding: The most versatile solution with a wide range of options available. **Inset:** Designed to replace an open fire utilising an existing fireplace.

Output

You need to take into account how much heating is required. As a very rough guide measure the room, multiply its width, depth and height (in metres), and then divide this by 14. This will give you the average heating requirement of the room in kilowatts.

Always remember to ensure your chimney or flue system is suitable and in good working order.



Look out for these icons throughout the brochure – these will help to give you a quick insight into our stoves' features including their fuel type and guarantee.



Cassette: These can be recessed into a wall at hearth height or at an elevated height.

Fuel

We offer a choice of wood burning and multi fuel stoves, giving you the freedom to choose the ideal stove to compliment your lifestyle. We also offer Ecodesign Ready options (see page 12) as well as stoves suitable for UK Smoke Control Areas.

ECODESIGN READY

- Arada's mission to manufacture low particulate stoves

About Ecodesign Ready

Due to come into effect in 2022, Ecodesign is a new European-wide law which aims to lower emissions and improve air quality. Like some other UK stove manufacturers, we are already ensuring our new products meet this legislation.

Arada and the Stove Industry Alliance

Formed in 2008, the Stove Industry Alliance's main mission is to promote the benefits of stoves, their use and safe installation. In February 2017, they launched the SIA 'Ecodesign Ready Scheme' at the House of Commons, supporting UK manufacturers to release stoves that meet the lower emission Ecodesign limits, five years ahead of the legislation.



Iam

SIA


ecodesign ready

Independently

verified to meet

2022 emissions

regulations



and expert installation will ensure this new era of stoves is successful in improving our air quality.

Don't burn before you learn!



Choose a low particulate stove. Use an installer who is part of a registered competent person scheme and can educate you on how to use your appliance.



Only refuel onto a hot ember bed, never when flames are present and avoid treated or painted wood as this emits deadly fumes.

For more great advice visit www.burn-well.com

of smoke when we don't have to?



Burn the right wood, the right way, in the right stove

> Burn dry, sustainable and seasoned fire wood with a moisture content of 20% or less. Use a moisture meter to test the moisture levels in your wood to ensure it is ready to burn.



Have your chimney swept at least once a year and get your stove regularly serviced. Keep an eye on parts which may need replacing to ensure the best burning environment.





CONTEMPORARY LIVING

Make a statement in a contemporary space with elegant freestanding stoves and sleek cassette options

> Farringdon i600 Slimline Freest i Series Cassette

	12
tanding	16
	18

Farringdon

The Farringdon range epitomises the finest of British design with innovative technology, outstanding all-round performance and long burn times.

Boasting impressive clean burning credentials, the Farringdon range is Ecodesign Ready. Not only does it exceed the new 2022 European regulations, but also meets even stricter North American EPA low emission levels.

With the ability to burn at low levels for more than 10 hours, the Farringdon features exceptional controllability alongside a large fire viewing glass.

Compact and efficient, these stoves come in small, medium and large size, providing a stylish and contemporary option for heating the home.

The Farringdon Catalyst Eco is our most efficient high output stove to date. Boasting a maximum output of 11.4kW, this wood-only stove still complies with the Ecodesign Ready Scheme.



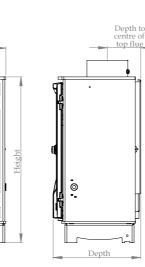
Features

- Lifetime guarantee
- Exceeds Ecodesign standards when burning wood or solid fuel
- Non-smoker paint
- Approved for use in Smoke Control Areas
- Stainless steel ash pan and throat plate
- Top or rear flue fitting*
- Direct air compatible
- Preheated airwash system for clean glass
- Externally controlled riddling grate from either side
- Rear heat shield for closer positioning to combustibles
- Height adjusting legs as standard
- Choice of standard detachable handle or optional detachable wooden handle



Farringdon Small Eco	Α
Output	4.9kW
Log length	360mm
Width	495mm
Height	638mm
Depth	356mm











Farringdon Catalyst Eco A+

Output	11.4kW
Log length	500mm
Width	615mm
Height	696mm
Depth	510mm

Farringdon Catalyst Eco burns wood only and is only available with a 6" Top Flue

Farringdon accessories

Personalise your installation with a choice of handles, stands, log stores and pedestals.





Farringdon on stand





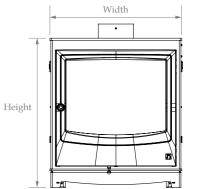
Farringdon Medium Eco 🗛

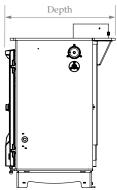
8.2kW
430mm
533mm
666mm
352mm



Farringdon Large Eco A

0	0	
Output		10.6kW
Log length		500mm
Width		615mm
Height		666mm
Depth		426mm





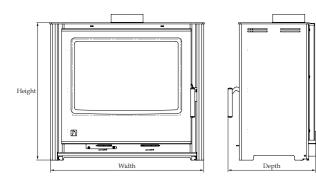


Farringdon on pedestal

Exclusive to our Farringdon range is an optional wooden handle which can be purchased at an additional cost.

i600 Slimline Freestanding

Despite an output of less than 5kW and a slimline body, the i600SLF features an all-new full glass door offering an unlimited view of it's flames. Available in short and mid heights, this modern, multi fuel stove is certain to make an impressive centrepiece.





Features

- Full glass door (available in Midnight or Sandcastle)
- Non-smoker paint
- Lifetime guarantee
- Preheated airwash system for clean glass
- Stainless steel ash pan
- Burns wood or solid fuel
- Approved for use in Smoke Control Areas
- Glass supports available in special order colours
- Radiant and convected heat
- Patented Flexifuel System
- Primary, secondary and tertiary burn to improve efficiency
- Two position door mechanism to assist cold lighting
- Top or rear flue fitting 127mm (5")
- Direct air supply compatible
- Rear heat shield



Slate Stove with Mist glass supports

i600 Slimline Freestanding Low

Output	4.9kW
Log length	480mm
Width	659mm
Height	585mm
Depth	372mm



Midnight Stove with Mist glass supports

i600 Slimline Freestanding Mid

Output	4.9kW
Log length	480mm
Width	659mm
Height	790mm
Depth	372mm



i Series Cassette

The newly improved, sleek and cuttingedge design of the i Series makes these cassette stoves perfect for the modern, energy-conscious home. Complete with full glass door, heat convection system and easy-to-use controls, the i Series makes the most from your fuel. Our range of colour finishes will ensure your i Series stove fits perfectly into your home, whilst the internal pre-heated airwash system keeps your glass clean for a warming view of the fire.



Features

- Full glass door
- Non-smoker paint
- Lifetime guarantee
- Preheated airwash system for clean glass
- Stainless steel ash pan
- Burns wood or solid fuel
- Optional choice of trim colours*
- Radiant and convected heat
- Patented Flexifuel System
- Primary and secondary burn to improve efficiency
- Two position door mechanism to assist cold lighting
- Top flue fitting 127mm (5")
- Internal flue fitting and flue damper for ease of installation
- Approved for use in Smoke Control Areas
- Direct air supply compatible



Spice trim with Mist glass supports



Slate trim with Mist glass supports







i Series Cassette



i400 A	
Output	4.9kW
Log length	255mm
Width	405mm
Height	558mm
Depth	407mm



600	Α		
Dutput			
	t la		

Dutput	7.5kW
_og length	480mm
Width	609mm
Height	558mm
Depth	407mm

All models shown with optional trim. Dimensions will differ when trim is installed.

Optional extra: 3 and 4 sided 60mm trim options





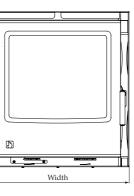
i500 A

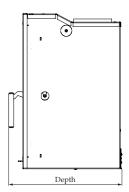
Output	6.4kW
Log length	350mm
Width	508mm
Height	558mm
Depth	407mm





Output	8.9kW
Log length	600mm
Width	762mm
Height	558mm
Depth	407mm







TIMELESS CLASSICS

Stoves with character and charm – the traditional focal point for a room of any size

> Ecoburn Plus Ecoburn Plus Wides Ecoburn Plus Inset Puffin & Heron Chelsea Solo & Duo

	24
escreen	28
	30
	32
0	34

Ecoburn Plus

The Ecoburn Plus range of stoves is visually astounding, with an extensive viewing glass.

Offering more choice over the type of fuel burnt through our Flexifuel System, Ecoburn Plus stoves provide outstanding efficiencies along with all the features that have become synonymous with our stylish stoves.

Features

• Lifetime guarantee

• Preheated airwash system for clean glass

0

SOLID

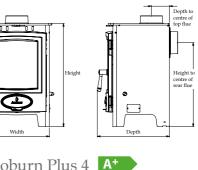
- Stainless steel ash pan and throat plate
- Burns wood or solid fuel
- Externally controlled riddling grate
- Large fire viewing window
- Patented Flexifuel System
- Primary and secondary burn to improve efficiency
- Top or rear flue outlet
- Height adjusting legs as standard
- Ecoburn Plus 5 approved for use in Smoke Control Areas





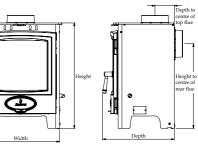






oburn	Plus 4	
-------	--------	--

Output	4.5kW
Log length	240mm
Width	355mm
Height	535mm
Depth	365mm



Ecoburn Plus 5 A+

tput	4.9kW
length	300mm
ith	431mm
ght	550mm
oth	365mm



Ecoburn Plus

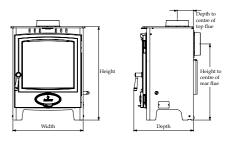






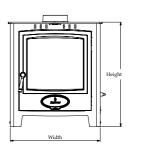
Optional extras: Stand / Log store / Floor fixing kit / Add-in boiler / Safety handle

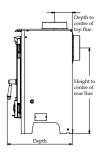




Ecoburn Plus 7 A

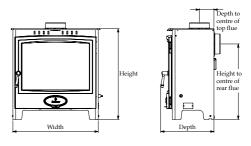
Output	6.1kW
Log length	350mm
Width	465mm
Height	585mm
Depth	365mm





Ecoburn Plus 9 A

Output	8.8kW
Log length	380mm
Width	541mm
Height	600mm
Depth	365mm



Ecoburn Plus 11 A

Output	11kW
Log length	500mm
Width	625mm
Height	638mm
Depth	381mm

Ecoburn Plus 5 Widescreen

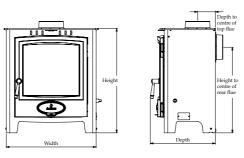
Despite still featuring a 4.9kW nominal output, the Ecoburn Plus 5 Widescreen lives up to its name with an extra wide viewing glass. Whilst its flames are the centre of attention, this stove still plays host to all the best features in Arada's Ecoburn Plus range as well as a larger firebox with more space for your fuel.

COLOUR OPTIONS WOOD BURNING SOLID FUEL SUBJECTIVE SOLID FUEL SUBJECTIVE GUARANTEE

Features

- Lifetime guarantee
- Preheated airwash system for clean glass
- Stainless steel ash pan and throat plate
- Burns wood or solid fuel
- Approved for use in Smoke Control Areas
- Externally controlled riddling grate
- Large fire viewing window
- Patented Flexifuel System
- Primary and secondary burn to improve efficiency
- Top or rear flue outlet
- Heat shield for closer positioning to combustibles
- Height adjusting legs as standard





Ecoburn Plus 5 Widescreen A

Output	4.9kW
Log length	380mm
Width	541mm
Height	600mm
Depth	365mm

PERSONAL PROPERTY OF A CONTRACT OF A CONTRACTACT OF A CONT

Optional extras: Stand / Log store / Floor fixing kit / Safety handle



Ecoburn Plus Inset

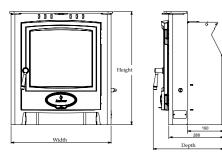
The inset version of our ever-popular Ecoburn Plus stove has been designed to provide a convenient solution for converting an open fire into a high-performance fireplace. Complete with the same large viewing glass and clean lines, our Ecoburn Plus Inset is the perfect modern heating option.

Features

- Lifetime guarantee
- Preheated airwash system for clean glass

- Stainless steel ash pan and throat plate
- Burns wood or solid fuel
- Externally controlled riddling grate
- Fits into standard British fireplace opening
- Large fire viewing window
- Patented Flexifuel System
- Primary and secondary burn to improve efficiency
- No need to remove the chair brick (5kW model)

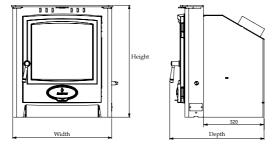




Ecoburn Plus 5 Inset A+

Output	4.9kW
Log length	200mm
Width	536mm
Height	590mm
Depth	362mm





Ecoburn Plus 7 Inset A

Output	6.1kW
Log length	254mm
Width	536mm
Height	590mm
Depth	492mm

Optional extras: Safety handle / Standard or long reach flue gather required when fitting flue liner 5-6" vertical flue adapter / Draught regulator (Ecoburn Plus 7 Inset only)



Puffin & Heron

The smallest in our Timeless Classics collection, the Puffin and its slightly bigger brother, the Heron, are the perfect companions for smaller living spaces such as cosy shepherd huts, workshops or even outbuildings. This trusty duo boast character with their miniature charm, warm glow and traditional features. These stoves may be small but their enchanting flames more than make up for their size.

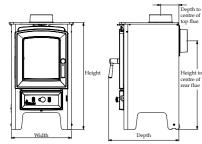
Features

- Lifetime guarantee
- Pre-heated airwash system for clean glass

IFETIMI

- Stainless steel ash pan
- Burns wood or solid fuel
- Externally controlled riddling grate
- Primary and secondary burn to improve efficiency
- Top or rear 102mm (4") flue outlet

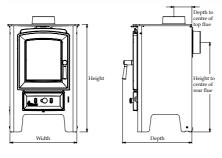




Puffin A⁺

Output	4.2kW
Log length	225mm
Width	330mm
Height	546mm
Depth	355mm





Heron A⁺

Output	4.9kW
Log length	225mm
Width	370mm
Height	558mm
Depth	355mm



Optional extra: Add-in boiler

The Puffin and Heron are the perfect heating solution for smalle living areas.

Chelsea Solo & Duo

A dependable favourite amongst the

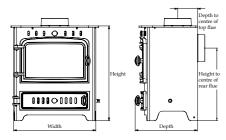
Timeless Classics. The Chelsea Solo, with its clean, simple design, large fire viewing window and advanced airwash system, proves a hardy companion on a cold winter's night. The two-door Chelsea Duo model offers a more classical appearance. The tastefully chunky controls offer total ease of use whilst the curved-edge fire viewing windows and exposed door hinges add rural charm.

Features

- Lifetime guarantee
- Pre-heated airwash system for clean glass

- Stainless steel ash pan
- Burns wood or solid fuel
- Externally controlled riddling grate
- Primary and secondary burn to improve efficiency
- Top or rear 127mm (5") flue outlet

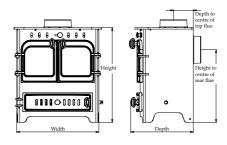




Chelsea Solo A

Output	4.9kW
Log length	325mm
Width	457mm
Height	495mm
Depth	334mm







Output	4.9kW
Log length	325mm
Width	457mm
Height	495mm
Depth	334mm



Optional extras: Add-in boiler / Low canopy / High canopy



HARDWORKING HEATING

Enjoy heating and hot water from an economical, reliable and sustainable source – your Arada boiler stove

> Introduction to boil Ecoboiler HE Ecoboiler HE Inset Ecoboiler 12 HE Car Ecoboiler Wood

lers	38
	40
	42
issette	44
	46

BOILER STOVES -THE BEST OF BOTH WORLDS

Arada boiler stoves are proven performers. They use the latest technologies and draw on decades of our manufacturing experience to provide a reliable and economic way to heat your home. At the same time, you have the heart-warming glow of a real fire. Plus, a seven-year guarantee comes as standard.

Keep the temperature steady

Every Arada boiler stove has a thermostat. It's not just a safety feature, it also keeps your radiators at a constant temperature, so you stay comfortable. The feedback from the thermostat contributes to high fuel efficiency and reduced fuel consumption - making an Arada model cheaper to run than other boiler stoves.


Works with other heating systems or stands alone

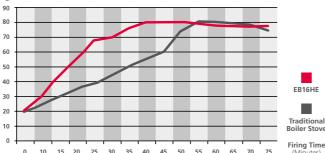
When installed with a thermal store, our boiler stoves can be combined with any other source of heating, from traditional gas and oil systems to the 'greener' ground source heat pumps and solar panels. This is the perfect partnership for complete home heating. Your stove is able to heat up a large amount of water quickly, and the thermal store utilises this heat effectively around the home.

Faster hot water

We use technology to drive meaningful improvements. For example, our

designers modelled water flow characteristics to devise a much faster system for heating water. So an Arada stove heats your hot water faster.







MATCH YOUR STOVE TO YOUR SETTING

Rustic country cottage or modern townhouse – we have a boiler stove that will fit right in. See all the designs and sizes over the next few pages.







Ecoboiler HE

Ecoboiler HE Inset

Ecoboiler 12 HE Cassette



- 2 Circulating Pump
- 4 Radiator
- **6** Indirect Hot Water Tank
- **6** Gravity Radiator
- 7 Feed & Expansion Tank
- 8 Cold Water Tank
- **9** Domestic Hot Water





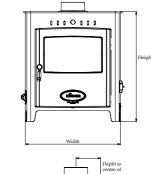
Ecoboiler Wood



Ecoboiler HE

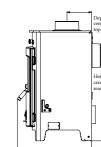
Providing more than just superior performance, the Ecoboiler HE (high efficiency) has a large fire door glass and soft curved lines, offering an attractive focal point for any living area. Regardless of whether you burn wood or solid fuel, these boiler stoves have the technology to keep your home warm and cosy. On top of its stylish appearance, discreet thermostatic control and three bar operating pressure, its ability to produce 50% more heat to water than other boiler stoves ensures the *Ecoboiler is the ultimate heating companion.*





Ecoboiler 25 HE

Output to water	22.5kW
Log length	450mm
Width	678mm
Height	725mm
Depth	498mm





Output to water Log length Width Height Depth



9kW	Output to water	12.1kW
280mm	Log length	350mm
466mm	Width	533mm
570mm	Height	603mm
417mm	Depth	412mm

Optional extras: Floor fixing kit / Safety handle





Features

- 7 year guarantee
- Easily accessible water sensor for trouble-free maintenance
- Preheated airwash system for clean glass
- Stainless steel ash pan and baffle
- Burns wood or solid fuel
- Compact space-saving design
- Discreetly positioned thermostatic control fitted as standard
- 'Easy Boost' system
- Large, externally controlled riddling grate
- Flue Exhaust Diversion system to improve performance
- Primary and secondary burn to improve efficiency
- Suitable for installation in an indirect/ open-vented central heating system
- Up to 3 bar operating pressure
- Top or rear flue outlet
- Direct air supply compatible
- Height adjusting legs as standard



Ecoboiler 9 HE A Ecoboiler 12 HE A Ecoboiler 16 HE A

Output to water	13.6kW
Log length	405mm
Width	590mm
Height	659mm
Depth	402mm



Ecoboiler	20	HE	Α
Output to water			18kV

1	
Log length	405mm
Width	590mm
Height	659mm
Depth	443mm

Ecoboiler HE Inset

The inset version of the Ecoboiler HE range provides high efficiency whilst fitting perfectly into a standard British fireplace opening. Featuring a large curved viewing glass, simple controls and the ultimate in state-of-the-art boiler stove technology, our inset Ecoboiler will transform any fireplace with its sophisticated style.



Features

- 7 year guarantee
- Easily accessible water sensor for trouble-free maintenance

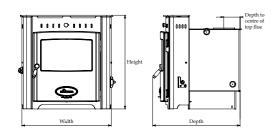
0

SOLID FUEL 7 YEAR

• Preheated airwash system for clean glass

COLOUR

- Burns wood or solid fuel
- Stainless steel ash pan and baffle
- Compact space-saving design
- Discreetly positioned thermostatic control fitted as standard
- 'Easy Boost' system
- Large, externally controlled riddling grate
- Fits into standard British fireplace opening
- Flue Exhaust Diversion system to improve performance
- Primary and secondary burn to improve efficiency
- Suitable for installation in an indirect/openvented central heating system
- Up to 3 bar operating pressure



Output to water	11.6kW
Log length	305mm
Width	548mm
Height	590mm
Depth	578mm


Optional extra: Safety handle



Ecoboiler 16 HE Inset

16.1kW
405mm
626mm
636mm
544mm



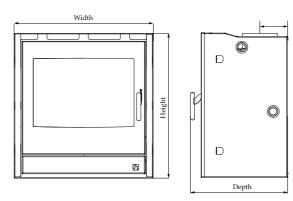


Ecoboiler 12 Cassette

Our cassette boiler offers the perfect combination of contemporary style and traditional boiler stove heating. This multi fuel boiler offers an alternative to our freestanding models with a wide viewing glass and modern look, combined with the latest in state-of-the-art technology and high performance.

Available in any of our standard colours, a choice of frames and external air as standard, this stove is sure to provide an ideal heating solution for your home and hot water.





Optional extras: Floor fixing kit / Safety handle



Features

- 7 year guarantee
- Preheated airwash system for clean glass
- Stainless steel ash pan and throat plate
- Burns wood or solid fuel
- Direct air supply
- Optional choice of trim*
- Externally controlled riddling grate
- Discreetly positioned thermostatic control fitted as standard
- Radiant heat and natural hot air convection
- Suitable for installation in an indirect/ open-vented central heating system
- Up to 3 bar operating pressure

Depth to centre of top flue

Ecoboiler 12 Cassette

Output to water	12kW
Log length	440mm
Width	606mm
Height	631mm
Depth	377mm

* This range is available in a choice of trim colours

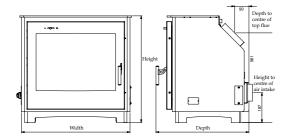
Ecoboiler Wood

COLOUR OPTIONS WOOD BURNING TEAR

Our dedicated wood boiler features one of our biggest viewing glasses, providing an unhindered view of its glowing fire. Featuring a modern design, clean-cut lines and a sleek handle, the wood boiler is certain to become the centre point of any room in an energy-conscious home.

Features

- 7 year guarantee
- Easily accessible water sensor for trouble-free maintenance
- Preheated airwash system for clean glass
- Burns wood
- Compact space-saving design
- Discreetly positioned thermostatic control fitted as standard
- Flue Exhaust Diversion system to improve performance
- Large fire viewing window
- Primary and secondary burn to improve efficiency
- Suitable for installation in an indirect/open-vented or sealed central heating system
- Up to 3 bar operating pressure
- Integral cooling loop
- Sloping 45° 6" flue outlet
- Eligible for 5% VAT
- Direct air supply compatible
- Height adjusting legs as standard



Ecoboiler Wood A

Output to water	11.8kW
Log length	500mm
Width	700mm
Height	668mm
Depth	605mm



Optional extra: Log store



PERFECT FIT & FINISH

Here are all the extras that let you create the perfect focal point for your room and nail the practicalities of owning a stove. From log stores and stands to handles, we can advise on what you need.



Dedicated log stores:

Not only will it raise the height of your stove, our log stores also allow you to keep a safe and ready supply of wood fuel directly beneath your fire. We offer universal log stores to fit all stoves.

Compatible Ranges Ecoburn Plus, Ecoboiler Wood, Farringdon.

Dedicated stands:

Available for selected models. these dedicated stands allow you to raise the height of your stove, in order to create a whole new look and add a more tailored fit. We also offer universal stands to fit all stoves.

Compatible Ranges Ecoburn Plus, Farringdon.

Add-in boiler:

Add-in boilers are easily fitted replacing the back firebricks. The tapping position for the boiler has



already been cut into the stove body as standard.

Compatible Ranges Ecoburn Plus, Puffin, Heron, Chelsea Solo & Chelsea Duo.

Handles:

Our safety handle is available for most stoves and, as its name suggests, is a safer alternative to the more traditional cast iron or steel handle. Additionally, exclusively for our Farringdon range, you may choose our wooden handle for an extra injection of style.

Compatible Ranges

Farringdon, Ecoburn Plus, Ecoburn Plus Inset, Ecoboiler & Ecoboiler Inset.

STYLISH STORES

Arada's contemporary styled log stores are the perfect partner for your stove. Innovatively designed, these steel stores have plenty of space to hold your logs with no need to venture outside on a cold winter's evening. They also feature shelving for practicality and convenience - perfect for playing host to all your stove accessories.



Tower log store:

Width: 405mm / Height: 820mm / Depth: 355mm

The tall and mighty 'Tower' gets its name from its sizeable body and streamlined shape. This log store giant has the space to hold more than three bags of logs.



Pedestals:

Our pedestals will raise the height of your stove whilst adding the extra wow factor for a sleek and modern look.

Compatible Range Farringdon.

We also offer a range of solutions to aid in the installation of your stove, such as flue adaptors and draught regulators. Contact your dealer for more information.





Halo log store:

Width: 405mm / Height: 630mm / Depth: 385mm

The 'Halo' is small but perfectly formed. Artistic and modern, it brings beauty and originality to any space with its unique patterned sides and curved edges.

COLOUR **OPTIONS & STOVE FINISHES**

Sandcastle

THEFT

We appreciate that everybody is different, and so what can be more important than not only choosing the right stove, but also ensuring it suits your lifestyle and home décor. With this in mind, our stoves, log stores and accessories are available in a wide selection of colours to match them to your home.

'Non-smoker' paint

Traditionally, stoves use a paint which cures in your home when your appliance is first lit. Whilst harmless, this curing process emits a pungent odour and fumes into the room.

All our stoves are manufactured with non-smoker paint, which cures at room temperature avoiding the initial inconvenience of smoking or odour. The paint finish is also harder and more durable during transport, installation and use.

GUARANTEED TO LAST

The Arada badge is, quite literally, your 'built-to-last' guarantee. There's no registration required (because you're buying a stove, not a superyacht). All our stoves come with an industry-leading stove body guarantee. Seven years if you choose a boiler stove. Or a lifetime guarantee on all our other stoves. As long as your stove has been purchased from one of our authorised retailers and installed following regulations governing the fitting of wood burning and solid fuel appliances in the country of installation, our guarantee comes as standard.



Seven year guarantee Our boiler stoves come with a complimentary seven year guarantee as standard.

Spice





Lifetime guarantee

We are proud to back our craftsmanship with a lifetime guarantee as standard for our stove bodies. This ensures you have long-lasting enjoyment with your Arada stove and added peace of mind for years to come.

THE TECHNICAL BIT

We constantly investigate every element of stove technology in order to make improvements to our stoves' performance. For you, this means owning an Arada stove is more of a pleasure.


More heat in the room, not up the flue. An Arada stove can be up to three times as efficient when compared to an open fire where the majority of the heat generated can escape up the chimney rather than warming your room. Our safe and controllable stoves are designed to work at optimum efficiency, heating your home and helping to reduce fuel costs.

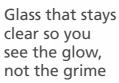




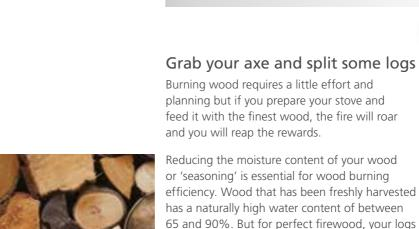
More heat through clever design

Our heat convection system – featured in our i Series range – provides additional heat for your home. This draws in colder air through the base of the stove which warms as it travels around the back of the stove, before being released through the top outlet back into your room.





Our renowned airwash system directs a stream of hot air evenly across the window in the fire door to create a shield between the fire chamber and the glass. This prevents soot from settling and ensures you always have a fantastic view of the fire with clean glass.



For natural air drying, it is recommended to season your logs for up to two years. For the best results, keep your freshly chopped logs in a sheltered store and allow plenty of airflow around them. For immediate wood burning, try properly seasoned logs – they are high quality and usually have a moisture level below 20% which is perfect for your fire.

For more wood-burning tips, see our specially created guide to wood

for more ideas on getting the most

from your firewood.

Benefits of wood burning

- Wood is a natural and renewable fuel and is much kinder to the environment.
- Sustainably sourced wood is a carbon neutral fuel because the amount of carbon dioxide it will emit when burnt is only equal to the amount absorbed during the life of the tree.
- If you have your own access to a wood supply, this will dramatically cut down fuel costs.

Benefits of solid fuel

Modern stoves are designed for use with current cleaner-burning smokeless fuels. Only approved anthracite or lignite-based smokeless fuels deemed suitable for closed appliances should be used in an Arada multi fuel stove.

These fuel types can be burnt immediately after purchasing and need less refuelling, whilst providing more heat than a similar volume of firewood.

burning or visit www.burn-well.com

should have a moisture content of below 20%.

Flexifuel

Our patented Flexifuel System removes the need to choose between fuel types, giving you the option to burn either wood or solid fuel efficiently.

This unique concept features our crucible shaped Flexigrate bars which ensure that fuel is constantly fed towards the centre of the fire, so that no fuel goes unburnt. This design reduces heat loss with reduced gaps between the grate bars. Its dimpled crucible shape helps to build a natural layer of ash, providing a perfect base for your fire and extended grate bar life.



The shape of our Flexigrate bars also allows more fuel to be loaded, with a deep contour similar to the shape of a wood burning tray.



These bars can also be replaced individually if damaged, removing the need to replace a whole grate.

CONTEMPORARY LIVING

Technical information

Product name Freestanding	Nominal output (kW)	Output range (kW)	PM Level (Nmg/m³)	Nett efficiency (%)	Energy Rating	Height (mm)	Width (mm)	Depth (mm)	Height to centre of rear flue (mm)	Depth from back to centre of top flue (mm)	Flue outlet diameter (mm)	Maximum log length (mm)	Minimum distance to combustibles from rear (mm)	Minimum distance to combustibles from sides (mm)	Under hearth temp (°C)	Overall height if on log store (mm)	Overall height if on stand (mm)	Overall height if on pedestal (mm)
Farringdon Small Eco	4.9	1.5 – 7	13 / 5 ⁺	77.8 / 82.4†	А	638	495	356	520	112	127 Δ	360	500	350	43	948	768	891
Farringdon Medium Eco	8.2	1.5 – 10	27 / 7†	76.1 / 79.5 ⁺	А	666	533	352	548	112	152 4	430	580	500	47	996	796	939
Farringdon Large Eco	10.6	3 – 12	13 / 8 ⁺	77 / 79.7†	А	666	615	426	548	112	152 4	500	600	500	64	996	796	959
Farringdon Catalyst Eco	11.4	3 – 16	24	82.4	A+	696	615	510	-	114	152 4	500	400	450	42.5	1026	826	989
i600 Slimline Freestanding Low	4.9	2 – 9	15	75.9	A	585	659	372	470	102	127	480	350	200	36.2	-	-	-
i600 Slimline Freestanding Mid	4.9	2 – 9	15	75.9	А	790	659	372	675	102	127	480	350	200	36.2	-	-	-

Product name Cassette	Nominal output (kW)	Output range (kW)	PM Level (Nmg/m³)	Nett efficiency (%)	Energy Rating	Height (mm)	Width (mm)	Depth (mm)	Height in fireplace (mm)	Maximum width in fireplace (mm)	Depth into fireplace (mm)	Depth of front fascia (mm)	Depth from back to centre of top flue (mm)	Flue outlet	Maximum log length (mm)	Minimum distance to combustibles from above (mm)	Minimum distance to combustibles from sides (mm)
i400	4.9	2 – 8	17	77.1	A	558	405	407	558	405	351	-	100	127mm vertical spigot	255	250	220
i500	6.4	2 – 9	21	74.4	А	558	508	407	558	508	351	-	100	127mm vertical spigot	350	550	150
i600	7.5	2 – 11	17	74.4	A	558	609	407	558	608	351	-	100	127mm vertical spigot	480	600	150
i750	8.9	2.5 – 12	14	78.7	А	558	762	407	558	760	351	-	100	127mm vertical spigot	600	600	150

+ Solid fuel results. Δ 127mm spigot as standard for Farringdon Small Eco. 152mm spigot as standard for Farringdon Medium, Large Eco and Catalyst Eco. Alternative spigots for Farringdon Medium and Farringdon Large are available free of charge on request.

All Arada stoves are designed, built and tested in the UK to ensure full compliance with CE certification and UK building regulations. Installation should be carried out by a suitably qualified member of a competent person scheme or signed off by local building control. Stated outputs for room heaters are quoted using wood log fuel.



Technical information

Product name	Nominal output (kW)	Output range (kW)	PM Level (Nmg/m³)	Nett efficiency (%)	Energy Rating	Height (mm)	Width (mm)	Depth (mm)	Height to centre of rear flue (mm)	Depth from back to centre of top flue (mm)	Flue outlet diameter (mm)	Max. log length (mm)	Minimum distance to combustibles from rear (mm)	Minimum distance to combustibles from sides (mm)	Under hearth temp. (°C)	Optional add-in boiler	Output to water (kW)	Overall height if on log store (mm)	Overall height if on stand (mm)	Overall height if on pedestal (mm)
Multi fuel																				
Ecoburn Plus 4	4.5	1 – 5.5	-	86.3	A+	535	355	365	436	94	102	240	700	500	59.1	AIBO	1.8	923	671	-
Ecoburn Plus 5	4.9	1 - 6.5	22	80.3	A+	550	431	365	442	102	127	300	375	300	61.2	AIB8*	2	936	686	-
Ecoburn Plus 7	6.1	1.5 – 9	-	72.1	А	585	465	365	477	102	127	350	650	450	45	AIB8	2	971	721	-
Ecoburn Plus 9	8.8	1.5 – 9	-	71.6	А	600	541	365	492	102	127	380	750	500	45	AIB3	3.3	986	736	-
Ecoburn Plus 11	11	2.5 – 14	-	74.7	А	638	625	381	529	121	127	500	800	500	67.5	AIB5	4.2	1026	776	-
Ecoburn Plus 5 Widescreen	4.9	1.5 – 9	18	79.3	А	600	541	365	484	108	127	380	300	300	62.9	-	-	986	736	-
Puffin 4	4.2	1 – 5.5		84.1	A+	546	330	355	453	94	102	225	650	500	38.4	AIBO	1.8			
Heron 5	4.9	1 – 6		80.9	A+	558	370	355	465	74	102	225	650	500	76	AIBO	1.8			
Chelsea Solo	4.9	1 – 6.5		71.7	А	495	457	334	375	102	127	325	700	500	59.8	AIBV007	1.8			
Chelsea Duo	4.9	1 – 6		71.7	А	495	457	334	375	102	127	325	700	500	59.8	AIBV007	1.8			

Product name	Nominal output (kW)	Output range (kW)	PM Level (Nmg/m³)	Nett efficiency (%)	Energy Rating	Height (mm)	Width (mm)		Height in fireplace (mm)	Maximum width in fireplace (mm)	Depth into fireplace (mm)	Depth of front fascia (mm)	Depth from back to centre of top flue (mm)	Flue outlet	Maximum log length (mm)	Minimum distance to combustibles from above (mm)	Minimum distance to combustibles from sides (mm)
Cassette																	
Ecoburn Plus 5 Inset	4.9	1 – 6	-	80.1	A+	590	536	362	535	375	190	172	-	Letterbox style	200	300	200
Ecoburn Plus 7 Inset	6.1	2 – 9	-	72.1	А	590	536	492	540	392	320	172	56	127mm 30° sloping flue	254	250	200

* Not to be installed in a UK Smoke Control Area.

All Arada stoves are designed, built and tested in the UK to ensure full compliance with CE certification and UK building regulations. Installation should be carried out by a suitably qualified member of a competent person scheme or signed off by local building control. Stated outputs for room heaters are quoted using wood log fuel. For further information, please visit aradastoves.com

HARDWORKING HEATING

Technical information

Product name	Nominal output to water (kW)	Output range to water (kW)	Output range to room (kW)	Nett efficiency (%)	Energy Rating	Height (mm)	Width (mm)	Depth (mm)	Height to centre of rear flue (mm)	Depth from back to centre of top flue (mm)	Flue outlet diameter (mm)	Maximum log length (mm)	Max. Operating pressure (bar)	Min. distance to combustibles from rear (mm)	Min. distance to combustibles from side (mm)
Freestanding															
Ecoboiler 9 HE	9	3 – 11	2 – 5	75.2	А	570	466	417	431	144	102	280	3	150	100
Ecoboiler 12 HE	12.1	4 - 14	2 – 6	71.5	А	603	533	412	442	149	127	350	3	150	130
Ecoboiler 16 HE	13.6	4 - 18	2 – 7	70.5	A	659	590	402	501	147	127	405	3	250	240
Ecoboiler 20 HE	18	5 – 22	2 – 6	70.5	А	659	590	443	498	152	152	405	3	200	150
Ecoboiler 25 HE	22.5	6 – 26	2 – 7	72.4	А	725	678	498	565	152	152	450	3	200	150
Ecoboiler Wood	11.8	4 - 14	2 – 6	73.4	А	668	700	605	-	90	152	500	3	150	130

Product name	Nominal output to water (kW)	Output range to water (kW)	Output range to room (kW)	Nett efficiency (%)		Height (mm)	Width (mm)	Depth (mm)	Height in fireplace (mm)	Maximum width in fireplace (mm)	Depth into fireplace (mm)		Depth from back to centre of top flue (mm)	Flue outlet	Maximum log length (mm)		Min. distance to combustibles from above (mm)	Min. distance to combustibles from sides (mm)
Inset and Cassette																		
Ecoboiler 12 HE Inset	11.6	4 - 14	2 – 5	72.7	А	590	548	578	532	412	353	179	110	127mm vertical spigot	305	3	75	175
Ecoboiler 16 HE Inset	16.1	4 - 18	2 - 6	71.5	А	636	626	544	543	528	357	177	122	127mm vertical spigot	405	3	100	75
Ecoboiler 12 Cassette	12	5 – 13	2– 5	74.4	А	631	606	377	631	606	354	-	122	127mm vertical spigot	440	3	250	100

All Arada stoves are designed, built and tested in the UK to ensure full compliance with CE certification and UK building regulations. Installation should be carried out by a suitably qualified member of a competent person scheme or signed off by local building control. Stated outputs for boiler stoves are quoted using manufactured smokeless fuel, except for Ecoboiler Wood which is wood only.

For further information, please visit aradastoves.com



The Fireworks, Weycroft Avenue, Axminster, Devon EX13 5HU. **T** +44 (0) 1297 632 050 aradastoves.com



Every effort has been made to ensure that the information contained in this brochure is accurate as of August 2018. Arada Ltd reserves the right, whilst preserving the essential characteristics of our product range, to introduce, at any time, modifications, changes of details or accessories.

Some of the photographs in this brochure have been created for illustration purposes only and may not represent real live installations.

This brochure is copyright 2018 and may not be reproduced in any part or form without prior written consent from Arada Ltd.